CARRYMASTER

Economical Burden Carrier

MODELS	B-125
TYPE	Electric
SPEED (MAX MPH)	12 (19 km/h)
RANGE (MILES)	20 (32 km)
LOAD CAPACITY (lbs)	800 (363 kg)
BED SIZE (W"xL")	43.5x48
VOLTAGE	36 Volt
TURNING RADIUS (INCHES)	132" (335 cm)



Tough and Dependable Product Solutions

he Carrymaster, one of the latest product innovations from Taylor-Dunn, is designed to provide a practical solution for utility vehicles applications in the commercial and industrial market. Whether your application is carrying light loads or moving people, the Carrymaster meets your needs.

This vehicle utilizes a reinforced tubular steel chassis, which in turn, provides a lightweight, steel body that is practical for both indoor and outdoor applications. With its 44" x 48" deck bed, the Carrymaster is configured to have an 800 lbs. load capacity, which is ideal for carrying light loads and transporting individuals in various business environments.



Standard equipment includes 5.70 x 8 load range B pneumatic tires, front and rear leaf spring suspension, and self-adjusting rear drum brakes, making the Carrymaster the best value in its class. Accessories include a windshield, a light package, stake sides, and utility boxes.

With over 150,000 vehicles in service and over 50 years experience, Taylor-Dunn products are the best way to go about your business.





PERSONNEL CARRIERS











Aristocrat

Towmaster

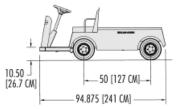
Mule Pullmaster

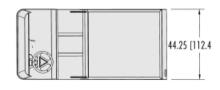
Model E

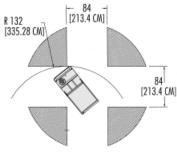
Huskey



Roadmaster







264" [670.56 CM] CLEARANCE CIRCLE

BURDEN CARRIERS



Taylortruck



Loadmaster



Model B Series



Electruck



Maintenance Expediter



Stepsaver



Stockchaser

CARRYMASTER STANDARD SPECIFICATIONS

Product Line: B-125 **Wheels:** 4 wheels

Unit Weight: 1,121 lbs. (509 kg) **Load Capacity:** 800 lbs. (363 kg)

Battery Type: Six 217 amp hr., 6 volt (lead acid)

System Voltage: 36 volts

Travel Distance (Unloaded): 20 miles (32 km) **Energy Consumption:** 264 watt/hr. per mile

Drive Axle: Direct drive, oil bath

Motor: 36V@1,200 rpm, DC series, wound 6 hp Speed (Unloaded): 12 mph (19 km/h) Gradeability: 15% empty, 5% loaded Tires: 5.70 x 8 load range B pneumatic

Brakes: Two wheel mechanical rear drum w/foot operated

parking brake

Frame: All-welded steel unitized body with heavy duty 14 gauge

smooth skin

Bumper: Integrated heavy duty steel front **Suspension:** Leaf springs front and rear

Color: Tan

Seats: Individual driver and passenger seats, driver's seat electrical

interlock

Controller: Solid state speed controller, 275 amp, 36 volt

Instrumentation: Forward/reverse selector, key switch, electric horn

Light Accessories: Brake light **Charger:** 36 volt built in charger

Charge Time: 8 hours for charge on batteries 80% discharged

Input Voltage: 110 volt AC

Charging Energy Requirements: 9.9 kw/hr @ 80% efficiency Conformance Standards: Type E OSHA requirements 1910.178,

ANSI B56-8 requirements

CARRYMASTER OPTIONAL FEATURES

Charger

- Portable charger
- 220 volt AC/50Hz

Accessories

- · Strobe light, amber on pole
- Headlight and taillight
- Reverse alarm, hour meter, battery status indicator
- Wink mirror
- · Mirrors, left, right
- Plastic windshield
- Stake sides, removable end gate, 14" high

Color

- White, or special paint color
- Undercoating













2114 West Ball Road, Anaheim, CA 92804 • (714) 956-4040 • FAX (714) 956-3130 Toll Free (800) 688-8680 Visit our website: www.taylor-dunn.com